


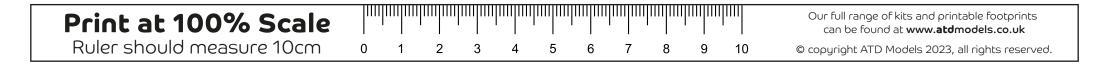
ATD022

Single Road Traction Maintenance Depot Piece 1

Cut to red outline on both pieces
Use the glue tab on piece 1 to join both pieces together to create a full size footprint.



Piece 1- 192mm (plus 12mm tab) Overall - 384mm






ATD022

Single Road Traction Maintenance Depot Piece 2

Cut to red outline on both pieces
Use the glue tab on piece 1 to join both pieces together to create a full size footprint.



Piece 2- 192mm Overall - 384mm

