# NEW ITEMS Nº 1 2022



👹 Bürgerservice 🗖 🛙

BIG IN SMALL THIN

**WINTERBERG CITIZENS' STATION** Futuristic, crystal clear, colourful

**MOVING MODEL WORLDS** Highlight: air rescue patrol

**SMART EFFECTS LED** Bright funfair world

**CAR SYSTEM** New on the road



JTERBER

# ∎ H0

Railway stations, railway buildings	4 – 7
Trade, business, industry	8-11
The town, the village	12-15
Scenic modelling	16-17
Accessories	16-17
Articles of the month	18
Promotional Sets	19
Miniature figures	20

4

21



Moving model worlds Air rescue team with a helicopter -

take a look. Experience. Marvel. Pages 8/9



Railway statior

Railway stations, railway buildings	21 – 22
The town, the village	23-24
Articles of the month	25
Miniature figures	25



#### Now it's getting really colourful! The new »Smart Effects LED« let every new funfair model glow in a completely new light. Page 27

<u> </u>	26
<b>T</b> KIRMES	27

AR	SYSTEM	28
	Car System Digital	28
	Car System	29

### 🕐 ANLAGENBAU 31

Plants	30
Lighting	31

# Symbolism

Track gauge **■ H0** 1:87 | 16,5 mm ≡ ∏ 1:120 | 12 mm

**■** 1:160|9 mm 

Periods			
Epoch I	1880 - 1920	🛛 Epoch IV	1978-1985
Epoch II	1921-1945	V Epoch V	1986-2006
Epoch III	1946-1977	VI Epoch VI	2007-today

# We're drilling for something big.

December 2022

Look forward to the autumn prospectus 2022



Re-opening at a new location

# Black Forest Model Railway

At 400 m<sup>2</sup>, the Black Forest Model Railway is the largest European model railway based on a real model: the famous Black Forest Railway, which has been running between Offenburg and Constance since 1873. Like the original, the model of the Black Forest Railway is a real masterpiece of track construction. Around 30 current and older train set series master a height difference of 1.80 m on 1300 m of H0 track, past summer festivals, flocks of sheep and hiking trails in the beautiful holiday region. And when it turns to night, thousands of lights shine and conjure up a sea of lights in the hall.

After moving from Hausach to Gutach, the Black Forest Model Railway has started operations in its new home.

You can find all the information connected to the Black Forest Model Railway at: www.schwarzwaldmodellbahn-gutach.de



#### Art and architecture

# Swissness Applied

Under the motto »Swissness Applied«, the US architect's office »Architecture Office« dedicates itself to Swiss architecture and the preservation of Swiss cultural heritage abroad in numerous projects, often with the help of FALLER building kits. This can be seen in a seminar at the University of Houston starting in January 2022. It's exciting to see what the results will be. You can find more information at: instagram.com/\_architectureoffice



Installation »Fabricating Swissness«, Seoul Biennale of Architecture and Urbanism 2021, South Korea. Photography: Hansol Bae.

Swissness Applied: Learning from New Glarus. 2021, Park Books, ISBN 978-3-03860-244-6. Book presentation: 3 March until 14 April 2022, Book Shop Never Stop Reading, Zurich, Switzerland.



# Old acquaintances just popping by

In the »Old Acquaintances« range, you will find selected models which have been out of stock for several years as limited special edition items at an attractive price. The range will be expanded continually with new building kits for the H0 and N selections. Perhaps your favourite model will also be available shortly.





Advice and repair

# We'll adjust it

**Always the right contact:** no matter whether you have any question regarding the product or need professional maintenance – we shall be pleased to be of assistance by e-mail or on the phone.

E-mail: kundendienst@faller.de Phone: +497723 651-106

#### Technical service E-Mail: technischer-kundendienst@faller.de Phone: +497723 651-241

Service hours: Mondays - Wednesday: 9 am – 13 pm Thursdays: 9 am – 16 pm Fridays: 9 am – 12 am



Live and interactive

# FALLER INSIGHTS

In the FALLER INSIGHTS shows, we show you live current projects, new products and many practice tips on model making. FALLER employees report on new and exciting happenings from various departments and are happy to answer any questions from viewers.

We will announce the streaming dates for 2022 in good time at: youtube.com/c/faller.

Join in!

Excellent mix of theory and practice

# FALLER Workshops

We show you how easy and diversified scale modelling can be. During FALLER workshops at our headquarters in Gütenbach our experts will show you the best working techniques as well as all essential tricks and knacks when putting them into practice. Our workshops on the topics model layout construction, Car System, Car System Digital and conversion of Car System Digital vehicles are equally aimed at beginners and advanced hobbyists.

Get all infos at: faller.de

**Car System Digital** March 18 – 19, 2022 October 14 – 15, 2022

**Car System Digital vehicle conversion** March 21 – 22, 2022 October 17 – 18, 2022

**Car System Basics** June 24 – 26, 2022

Layout Construction April 1 – 3, 2022 May 20 – 22, 2022 September 16 – 18, 2022 **Layout Construction** Topic: Farmhouse in wild and romantic surroundings March 4 – 6, 2022

Topic: Rocks, steep slopes and vines September 2 – 4, 2022

Topic: Snow November 18 – 20, 2022

Parents & child-seminar April 22 – 23, 2022



REAL COLLECTIBLES - REISSUED!

### 109265 B-265 Old factory building

Classic! Small turned parts factory with administration building, production wing, gatehouse, high chimney and a transport system. Base plate enclosed.



Ng ith ving, port

First release: 1970. High-quality packaging in retro look, including a reprint of the FALLER magazine of the time.

Epoch I • 233 x 185 x 183 mm • 05/22



# »Winterberg« Citizens' Station

»Futuristic, crystal-clear, colourful!« Modern multi-purpose railway station with arched roof based on the original model built in 2018 in the Sauerland winter sports resort of Winterberg. The roof construction is modelled on the local ski jump and spans several modules of the building ensemble. In addition to the floor-to-ceiling glazed station hall with DB sales counter, kiosk and toilets, the building houses a citizens' service office with a tourist service point, rooms of the adult education centre and the health and district youth welfare office, as well as a restaurant. In 2018, Winterberg received the »Station of the Year« award from the »Allianz pro Schiene« association for this »citizens' station« concept with its wide range of services, as being the most customer-friendly station.

Epoch VI • 510 x 195 x 155 mm • 05/22







# DB plus point

Maxi, Midi and Mini – All services for accommodation and travel in a small space. Promotional set for the platform area consisting of a red tower and a red gate, each with ticket vending machine, ticket punch, card phone, emergency phone and information pillar. Two information pavilions with timetable displays, plus two waiting pavilions with seating and rubbish bins complete the set. Side glazing in the pavilions provides protection from wind and weather.

**Epoch IV** • MAXI: 132 x 34 x 43 mm • MIDI: 34 x 23 x 43 mm, 34 x 17,5 x 32 mm, 21 x 15 x 31,5 mm • MINI: 11,5 x 9 x 43 mm, 34 x 17,5 x 32 mm, 21 x 3 x 31,5 mm • 02/22



# »Gomadingen« Station

On the Schwäbische Alb-Bahn railway line Type IIa railway station of the Royal Württemberg State Railways based on the original in Gomadingen near Reutlingen. The two-storey station building with ticket office and company flat is clad in wood and shingles. The facades of the attached waiting room and the goods shed have wood sidings. The privvy and wood rack are housed in a separate building.

Epoch I • Railway station: 248 x 105 x 135 mm • Toilet house: 112 x 80 x 58 mm • 04/22





**151635** Waiting people 05/22









## 1-stall roundhouse

1-storey roundhouse in half-timbered construction with light-coloured beams and yellow clinker infill. The roundhouse has room for locomotives up to 230 mm LoB.

**Epoch II** • 278 x 129 x 103 mm • 03/22



### 120295 Handling facility with drive parts

Final service on the steam locomotive. Handling facility with pit, inclined skip hoist and drive parts for the up and down movement of the slag truck. Servo, Art. 180726 and Servo control, Art. 180725 sold separately.

**Epoch III** • Patinated model • 171 x 100 x 151 mm • Depth: 47 mm • 03/22







≡HO




# Air rescue station

Ready for action around the clock. Modern air rescue base for ambulance and rescue flights, consisting of a helicopter hangar for maintenance and mission preparation, office building with operations centre, utility and common rooms for the crew, plus a model EC 135 helicopter\*\*. Accessories for the design of the rescue base, including a mobile platform, windsock, antennas and a fuelling station included.

Moving miniature worlds. The highlights of the model are various movement functions that mirror the sequence of operations: when the enclosed switch is pressed, the hangar doors open, the platform and helicopter move out, and the rotor blades of the helicopter start to turn. When the switch is pressed again, the rotor blades slow down and stop. The platform and helicopter can be moved back into the hangar and the doors closed. A warning light flashes if the doors and the platform are moving.

Drive parts, control unit, three motors and a switch are included in the kit. For connection to 5 V DC. Operates using the FALLER 50 VA 50-60 Hz »Transformer«, Art. 180641 or »USB 2.0 cable, type A plug on the open end, 2 m«, Art. 180731 for power supply via an existing USB port.

**Epoch VI** • Moveable model • incl. motor • 400 x 264 x 112 mm • Depth: 27,5 mm • 07/22





# 130892 Industry hall under construction, »System building«

System building Production, forwarding or storage hall under construction. Two walls with gate and window recesses; the pillars and supporting structure have already been erected. Base plate enclosed.

Compatible and expandable with system elements of the FALLER Goldbeck series.

Epoch VI • 253 x 153 x 124 mm • 03/22



### 130893

## Vehicle shelter, »System building«

System building. Two-storey, open vehicle shelter with two skylights and rear door.

Compatible and expandable with system elements of the FALLER Goldbeck series.

Epoch VI • 152 x 103 x 80 mm • 03/22

# Town corner house with tattoo parlour

Four-storey town corner house with red clinker brick facade on the upper floors, white windows and dormer windows. A tattoo parlour is located on the ground floor with a stone block facade.

Epoch III • 210 x 155 x 185 mm • 03/22





**180852** 2 Motorbikes Epoch IV • 03/22

### 130167

## »Hesselbach« Filling station

Fuel station in the small town. Harmonious model set consisting of two detached dwellings with stepped gables, a workshop with sliding gates and a fuel island. A canopy, a fence and an ARAL sign are included for decoration. Base plate included.

**Epoch III** • 240 x 237 x 137 mm • 03/22



11



# Town house with lawyer's office

Four-storey townhouse with stucco facade, a two-storey bay window at the rear of the building, dormer windows and roof railings. A lawyer's office is located on the ground floor. Individual windows of the model can be displayed open.

**Epoch III** • 145 x 145 x 201 mm • 03/22



### 130628 Town house with model-making shop

Three-storey dwelling with brick window surrounds, solar panels on the roof and a backyard drive-through. There is a model-making shop on the ground floor.

**Epoch III** • Patinated model • 136 x 125 x 174 mm • 05/22



### 130587 Half-timbered house with well

1-storey dwelling in half-timbered construction with grey beams and red infill. Two recessed roof balconies, two large dormers and the covered patio adorn the small building with stone base, whose entrance is reached via an external staircase. A fountain, a small obelisk and flower troughs are included for scene decoration.

Epoch I • 123 x 123 x 108 mm • 02/22

### 130823 Bishop's tower

Mediaeval. 3-storey, plastered stone building with elaborate facade painting and typical flight of steps to the entrance. Half-timbered elements and recessed balcony decorate the attic under a gable roof with various hips.

**Epoch I** • 115 x 77 x 218 mm • 06/22





13

# »Rahden« Horse-driven mill

Moving miniature worlds. Lasercut functional model of a historic horse mill from around 1860 with a square floor plan, half-timbered façade and round tile roof based on an original in the museum courtyard in Rahden-Kleinendorf, North Rhine-Westphalia. Drive parts for the motorisation of the whim system and the miller and horse as miniature figures are included to set the scene. Use the Synchronous hobby motor, Art. 180629, or the Geared motor, Art. 180722, to drive the model. No motor included.

See the original building at: www.museumshof-rahden.de

**Epoch I** • Moveable model • Lasercut model • 140 x 85 x 90 mm • 05/22





180860 3 Garden fences Epoch III • 1170 mm • 03/22



180339 Horse pen Epoch IV • Ø 144 x 20 mm • 05/22





180853 Ornamental fountain Epoch I • 03/22

180854

14 Tower points

Epoch I • 03/22



# »Sylt« Small cottage

Ideal for model-making beginners. Lightly plastered, singlestorey dwelling with tiled roof and a chimney. Building plinths and edges are in contrasting colours.

**Epoch I** • 106,5 x 64 x 62 mm • 03/22



### 130684



Feel-good retreat. Small, one-and-a-half storey dwelling with sheet steel cladding of the substructure, timber facade, covered patio and two striking porthole windows. The walls of the model are made of stained real wood.

Epoch VI • Lasercut model • 81 x 35 x 54 mm • 04/22

# Anniversary model »Allotment garden with figures«

Limited-edition anniversary model for »75 Years of FALLER«

A small garden oasis on the model layout. Design set for an allotment garden scene consisting of a landscape section with blooming flowers, a construction trailer, a fence, garden-typical tools and two miniature figures working in the garden.

**Epoch III** • Patinated model • 105 x 74 x 40 mm • 03/22



#### 180341 4 Old-clothes containers Epoch V • 02/22





Covered wooden railway bridge open to the sides with a stone pillar and stone bridges on both sides.

**Epoch I** • 385 x 80 x 120 mm • 04/22




#### 180417

## Iron-pillar set

Decorative. Decoration set with differently designed wrought-iron fences with gates.

Epoch II • Total length: 1936 mm • 02/22





180733 »Beavertail« Modeller plate Epoch I = 319 x 199 x 2,3 mm = 03/22



180734 »Plank« Modeller plate Epoch I = 319 x 199 x 2,3 mm = 04/22

16



### 120526 2 Footbridges

Decorate paths and trails in the area. Bridge set consisting of a wooden walkway and an arched brick bridge, which can be used in many ways, such as for crossing ditches and streams.

**Epoch I** • Arched bridge: 220 x 22 x 31 mm • Wooden boardwalk: 259 x 55 x 32 mm • 02/22



17

≡H0



### 180310 Garden sauna

Lasercut model of a hexagonal sauna hut with windows and conical roof.

**Epoch V** • Lasercut model • 56 x 49 x 39 mm • 03/22



### 180312

# Small animal enclosure

Play enclosure in the outdoor area. Lasercut model of a small animal stable made of wood with roofing and matching interior fittings such as ramps and safe zones for the animals.

**Epoch V** • Lasercut model • 37 x 20 x 13 mm • 05/22



### 180311

# Barbecue hut

Sociable in your own garden. Lasercut model of a barbecue pavilion with large windows, a table and benches.

**Epoch V** • Lasercut model • 49 x 47 x 38 mm • 03/22

**180861 30 Cuddly toys Epoch IV •** 03/22

# **\*\*\*\* \*\*\*\* \*\*\*\***



### 191773 Railway/road bridge

Epoch I • 335 x 140 x 125 mm • Clearance: 90 mm • 01/22



<sup>191774</sup> Old wooden bridge

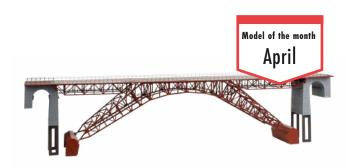
**Epoch I** • 370 x 83 x 110 mm • 02/22



191775




**Epoch III** • 160 x 128 x 124 mm • 03/22



191776 Railway steel bridge

Epoch II • 1100 x 115 x 255 mm • Clearance: 150 mm • 04/22



**Epoch III** • 195 x 133 x 243 mm • 06/22



## 191777 »Pfaff« Workshop

**Epoch III** • 172 x 235 x 84 mm • 05/22

# »Peschl« Brewery

Typical brewery building with decorative crenellations and turret spires in the style of the industrial expansion period. The central brewery and machine house are flanked by commercial annexes on two sides. A loading ramp, a chimney attached to the rear, four copper-coloured brewing kettles for the interior and decorations of the Lower Bavarian Peschl brewery complete the model.

Epoch III • 390 x 200 x 325 mm • 05/22









151636 In the town centre 05/22

151651 **Office workers** 01/22



151641 Market sellers 05/22



151915 Animals in the forest 05/22



151648 Children's Christmas choir 05/22


151647 **Christmas market visitors** 05/22



151631 In the castle 05/22



151632 »Count Dracula« set of figures 05/22



# »Stugl-Stuls« Railway station set

UNESCO World Heritage. True-to-the-original lasercut model ensemble of the Stugl-Stuls station, which went into operation on the Albula line in 1903 and is now a listed building, consisting of the station, stationmaster's house and toilet block. The walls of the models are made of stained real wood.

**Epoch II** • Lasercut model • Railway station: 106 x 62 x 45 mm • Line-keeper's lodge: 64 x 48 x 43 mm • Toilet house: 26 x 27 x 21 mm • 04/22







### 222223 COOP warehouse

Building set consisting of a large commercial hall in half-timbered construction and a multi-storey, plastered silo tower with covered loading ramps.

**Epoch III** • Warehouse: 150 x 110 x 100 mm • Silo tower: 110 x 80 x 167 mm • 04/22



# Engine repair shed

Double-track repair shop for the maintenance of your rail vehicles. Two-storey shed with a red clinker brick facade, a shed roof with ventilation pipes and roller doors on both sides for access.

Shelter up to 178 mm LoB. Door height SUK, bottom edge of rail: 36 mm. Track centre distance: 67 mm.

Epoch III • 205 x 138 x 90 mm • 04/22



### 222107

# Modern 2-stall roundhouse

Two-storey locomotive shed with modern trapezoidal sheet metal facades. The movable gates of the rectangular shed can be opened and closed with the Servo, Art. 180726 and Servo control, Art. 180725. The kit contains parts for the optional design with closed front side or with drivethrough possibility.

**Epoch V** • 191 x 110 x 76 mm • 03/22



### District court

Two-storey administration building with hipped roof, dormers and a staircase extension. House plinths, hewn corner stones and window surrounds are digitally printed.

**Epoch III** • 165 x 82 x 86 mm • 03/22

### 232397 Historical department store

Building model with striking dark red facade based on the »Historic Department Store« in Freiburg im Breisgau. The front of the building is decorated with facade sculptures, a mural and two bay windows.

Epoch II • 122 x 66 x 95 mm • 02/22







### 232172 Town house with model-making shop

Four-storey dwelling with clinker brick facade, stucco decoration, mansard windows and a model-making shop with large display windows on the ground floor.

The kit comes with a LEMKE Minis Volkswagen T3 platform transporter with FALLER motif.

**Epoch III** • 92 x 88 x 147 mm • 02/22

### 232170 Old town wall set

Two defence towers, two wall sections with covered wall-walk and two wall ruins for the design of an old town wall. Variable arrangement possible. Can be combined with the Old town tower with wall, Art. 232171.

**Epoch III** • Old town wall defence tower 1:  $22 \times 21 \times 69 \text{ mm}$  • Old town wall defence tower 2:  $33 \times 25 \times 69 \text{ mm}$  • Old town wall:  $85 \times 20 \times 69 \text{ mm}$  (2 x) • Old town wall-piece:  $24 \times 13 \times 59 \text{ mm}$  (2 x) • 03/22









### 232171 Old town tower with wall

Old town tower with square ground plan, passageway and a cantilevered tower crown of real wood under a four-sided pointed roof. For the design of the old town wall, two wall elements with covered wall-walk and a staircase are included. Variable arrangement possible. Can be combined with the Old town wall set, Art. 232170.

**Epoch III** • Old town wall with stairway: 88 x 19 x 68 mm • Old town wall: 85 x 20 x 69 mm • Old town wall-piece: 24 x 13 x 59 mm • Old town tower: 50 x 50 x 211 mm • Clearance: 30 mm • 03/22





### 231712 2 Old town houses

**Epoch III** • Townhouse 1: 92 x 88 x 138 mm • Townhouse 2: 92 x 96 x 145 mm • 03/22







## 231711 Oil extraction pump

**Epoch III** • 146 x 69 x 82 mm • 06/22



**155604** Waiting people 05/22



**155607** In the town centre 05/22





# »Kupfer« Inn

From the flowering period of timber framework art in Lower Saxony. Lasercut model of the historical »Kupfer« inn in the small town of Stolberg in South Harz. The facade parts of that two-storey building are digitally printed with ornaments of the timber framing renaissance.

Epoch I • Lasercut model • 44 x 43 x 50 mm • 04/22

### 282792

# Town house with bakery

Lasercut model of a four-storey dwelling with a gable roof and dormer windows, plus a clinker brick facade and brick window surrounds facing the street. There is a small bakery on the ground floor.

Epoch II • Lasercut model • 31,5 x 42 x 65 mm • 02/22







# »Smart Effects LED« Starter Set

Smart light strip - now it's getting really colourful!

Complete set for animated colour lighting of funfair models, consisting of an LED light strip with controller and power pack.

- · Flexible 0.5 m light strip fitted with 150 individually addressable RGB LEDs
- · All light colours and colour temperatures available
- · Intuitive control via smartphone app or using enclosed handheld device
- · Many pre-programmed and changeable light images
- · Colour selection, brightness, speed, effect length, running directions individually adjustable
- · Music control through ambient sounds
- · Simultaneous operation of two different light images possible
- · Timer for time switches

The light strip is easy to bend, shape and cut to the desired length (every 16 mm). The sections are reusable.

A light strip can be extended up to a length of 2 m. »Smart Effects LED« Light strip extension, 150 LEDs/0.5 m, Art. 180796 sold separately.

#### **Technical data:**

- · RGB LEDs, full colour, 24 bit
- Number of LEDs: 150
- · Light strip dimensions: 500 x 4 x 1.2 mm
- · Voltage: 5 V DC
- · App support: iOS 10.0 / Android 4.4 or higher

Battery for RF remote control type CR2025, 3 V included.

500 x 4 x 1,2 mm • 08/22



### 180796

# »Smart Effects LED« Light strip extension, 150 LEDs/0.5 m

LED light strip extension for »Smart Effects LED« Starter Set, Art. 180795.

Please note that use is only possible in combination with the »Smart Effects LED« Starter Set, Art. 180795.

500 x 4 x 1,2 mm • 08/22







Scan QR code and experience FALLER »Smart Effects LED«

»Power Tower« Fairground operator

Dodgem cars

»Star Drive«

# CAR SYSTEM DIGITAL DIGITAL VEHICLE AND TRAFFIC CONTROL

# Pure driving pleasure!

### Autonomous driving on your model layout

- · Fully automatic traffic control incl. distance monitoring
- · High number of digital vehicles with realistic starting and braking characteristics
- $\cdot$  Vehicle tracking via ultrasound and traffic control by radio
- $\cdot$  Real-time control of vehicle functions possible
- $\cdot$  Integrated set-up and control of light signals
- $\cdot$  System/road construction reduced to guide wire and junctions
- $\cdot$  Minimal cabling thanks to LocoNet and radio communication

### Learn more on our site: faller.de



### 161366

### Car System Digital Loudspeaker

System sound! Loudspeaker for retrofitting conversion vehicles in conjunction with »Analog-Digital Conversion Kit«, Art. 163701.

04/22



### 161434 VW Crafter »Fire Rescue« (HERPA)

VW Crafter panel-van as a lead van model for fire brigade rescue operations. Without flashing electronics.

Epoch V • 04/22



#### 161436

# Lorry MB SK »Biodiesel« (HERPA)

»Heavy-duty« Mercedes Benz. Model year of the original:
1994. The SK series was produced between 1989 and
1998 and was then replaced by the Actros. The model is printed with a biodiesel motif.

Epoch V • 05/22



161435 MB Sprinter (HERPA)

Epoch V • 04/22

#### Vehicle's Technical Details

- · Powerful, wear-resistant motor
- $\cdot$  Solid rubber tires
- $\cdot$  Vehicle comes with integrated battery
- $\cdot$  Multiple hours of run-time per battery charge
- $\cdot$  Integrated charging jack
- · Use chargers (Art. 161349 or Art. 161690)

#### Please note:

- Only use original FALLER products for constructing roads to ensure safe operation
- · Detailed vehicle manual

You can purchase spare parts at speciality retailers or directly from FALLER. For further information see: **faller.de** 



### 161451

# Car System Start-Set »Road Construction«

Starter set for the construction of car system roads.

#### Contents:

- Special contact wire, 5 m
- $\cdot$  Road paint, 90 ml, Color like Art. 180506
- $\cdot$  Road filler, 250 g
- $\cdot$  Crash barriers
- $\cdot$  Boundary posts
- $\cdot$  Road markings as driving symbols
- $\cdot$  Detailed road construction instructions

### 181286 14 round and 18 square-cut bales of hay

For grassland regions. Agricultural promotional set with numerous round bales and stackable square bales.

05/22

### 181287

# 22 Reeds

Water landscapes. 22 reed plants with leaves and flowers for realistic planting on garden ponds, lakes and marshes.

Height: ca. 19 mm • 05/22

### 181288 20 Leek plants

Fresh vegetables from the bed. 20 leek plants, easy to place with a small hole for the pole and a drop of glue.

Height: ca. 12 mm - 05/22









**181619 Clump foliage, mid green** ca. 300 x 200 mm • 05/22



181620 Clump foliage, pasture green ca. 300 x 200 mm • 05/22

Realistic leaves on a scarcely visible base material allowing the arrangement of bushes and cover plants, the grassing of walls and facades as well as the covering of transitions in terrain construction. Easy processing thanks to the extensibility and malleability of the filigree fleece.

#### **Recommendation for processing:**

cut or tear the foliage in smaller pieces. Fastening with quick-drying glue, e.g. FALLER Colofix or Colofix-Color.





# LED Wall lamps, hexagonal lamp with decorative crown, 3 pcs.

Create atmosphere with timeless design. Set of 3 wall lamps in detailed design, single flame, with hexagonal lamp head. The lamp is easy to install on buildings or walls and really sets the scene. The lantern is ideal for the atmospheric illumination of old towns, historic scenery and parks. The model is made of filigree plastic and illuminated by long-lasting LEDs. Ready for connection to 12 V direct current (DC). Operates using the FALLER 50 VA 50-60 Hz Transformer, Art. 180641.

Height: 32 mm • Light colour: warm white • 04/22



180112 3 pcs. 180212 1 pc. LED Park light, hexagonal lamp with decorative crown Height: 65 mm • Light colour: warm white • 04/22



#### 272128 3 pcs. 272228 1 pc. LED Park light, hexagonal lamp with decorative crown Height: 55 mm = Light colour: warm white = 04/22



# BUILDING MODEL-MAKING WITH IDEAS.

Are you starting out in model-making and want to add a touch of colour? Or have you ever rebuilt, improved or finessed a standard model made of plastic, lasercut or cardboard?

You can create building models according to your own ideas easily and in high quality using a 3D printing process.

With the FALLER CREATE online tool, you can design and construct the model you want, then have FALLER produce it for you.

Jan-Eric Schacht's water castle won first place in a competition for the most beautiful 3D printed models.



# BUILD MORE FREELY WITH MORE OPTIONS

### The new FALLER CREATE is here!

We are very excited to be able to present you with the new FALLER CREATE! Over the last few months, we have given it our all so as to implement the most highly requested functions and thus bring FALLER CREATE to a new level. **faller-create.de** 

#### **Construct individually**

With FALLER CREATE, you can easily design and edit your desired H0, TT, N or POLA G model in a Web browser. Shell constructions, roofs, facades and all building elements can be adjusted with just a few clicks of the mouse. Simply try out your ideas and form your individual creation.

#### 3D printing at your scale of choice

Your modelled design will be executed with all details in the modern 3D printing process, depending on the scale you have chosen, either in 1:87 (H0), 1:120 (TT), 1:160 (N) or 1:22.5 (POLA G). The body of the building, the roof and selected fixtures and fittings are sent to your postal address so that you can have your individual 3D model in your hands within a few days.

### **Perfect finishing**

Your FALLER CREATE models can easily be worked on afterwards, laminated or painted. The materials of the individual parts can be fixed with all common plastic adhesives and individually designed with suitable model colours. The white base colour of your model guarantees perfect results in terms of colour.










#### Explanation and construction videos

Our YouTube channel with various explanatory videos is a good place to start. In the construction videos, you can see the software used when constructing building models. In addition, you will also get inspiration for your own model.

# FALLER brands



Irrtümer, Preisänderungen, Liefermöglichkeiten und technische, maßliche sowie farbliche Änderungen sind vorbehalten. Maßangaben und Abbildungen ohne Gewähr. | We reserve the right to modifications, errors, price changes, delivery details, technical specifications, dimensional details and colour changes. No liability assumed for dimensional data and illustrations. | Sous réserve d'erreurs, de changements de prix, de possibilités de livraison et de modifications concernant technique, dimensions et couleurs. Indications de dimensions et illustrations sans engagement.