Gebr. Märklin & Cie. GmbH Stuttgarter Straße 55-57 73033 Göppingen Germany

Service:

Telefon: +49 (0)71 61 / 608 222 E-Mail: service@maerklin.de

We reserve the right to make changes and delivery is not guaranteed. Pricing, data, and measurements may vary. We are not liable for mistakes and printing errors.

Some of the images are hand samples, retouched images, and renderings. The regular production models may vary in details from the models shown.

All rights reserved. Copying in whole or part prohibited

Printed in Germany.

© Copyright by Gebr. Märklin & Cie. GmbH



Visit us:

www.facebook.com/maerklinmyworld



358 292 - 01 2021

Märklin fulfills the requirements for a quality manage-ment system according to the ISO 9001 Standard. This is regularly checked and certified by the TÜV Süd testing organization. You thereby have the assurance of buying a quality product of a certified firm.



www.maerklin.com



Catalog 2021





72223 Freight Ship and Harbor Crane

- Freight ship includes many loading options.
- Freight ship will float, such as for playing in the bathtub, plus two small rescue boats for spraying water.
- Harbor station includes a crane as a central play element.
- Truck with a container trailer included.
- Maximum play fun from a plug-together kit made for children and including a variety of play options.
- Harbor station is compatible with the Majorette Creatix road system providing many additional play options.





Out into the Wide World

Quite a bit going on in the harbor. New freight reaches your loading station by the minute. Trucks drive directly into the hold of the freight ship using a ramp. The freight trains are unloaded using the massive crane. It lifts even the heaviest containers from a car and stows them precisely in the ship's hold. Everything on board? Well, cast off the lines!



SEA CARGO

The freight ship and harbor station with a crane are the ideal add-on for the 29342 "Harbor Logistics" starter set.



Big Construction Site

There's shoveling, sawing, hammering, and something being loaded or loaded everywhere here. Your power shovel runs into position and the construction site train is already pushing around the curve with new cement and sand. The horn on your locomotive sounds and all of the construction workers know what needs to be done.



More Track, More Fun!

You can expand this starter set right away with the 23300 track extension set if you want to run your construction site train on more and different routes.

29341 "Construction Site Train" Starter Set

- Construction site train with construction site sounds and a horn.
- Fast charging with a rechargeable battery and a USB charging cable.
- Easy to use operation for children thanks to the Märklin Power Control Stick.
- · A cement mixer with a rotating mixer and colorful balls as content for it.
- A dump car with a dumping tub that can be tipped for loading and unloading.
- Power shovel as an accessory.
- The entire set in a cool construction site look.
- · Different sounds and lights included.
- · Rugged and battery-operated.














For play fun right from the start, this set has 20 sections of plastic track and a track bumper, a powerful construction site locomotive, a cement mixer, two loadable freight cars, and a power shovel. The set also has a USB charging cable and the necessary batteries in addition to the Märklin Power Control Stick.



There is a lot to do at the construction site

Put on your safety hat and become familiar with the crane car. Today a lot of rock is needed in a new building section of the big construction site. Extend the load supports, because now you are the boss at the loading station. Using the crane, the empty load box is swung over to be filled.

> For the mega adventure - a construction site



- Crane can be turned and includes hand cranks and a magnet.
- Magnetic load box included for setting down and raising again.
- 4 sturdy load supports for stabilizing operations.
- Crane boom and load supports can be folded in for transport of the crane.



For extra play fun when loading and unloading

In addition to the load box, the magnetic containers from the entire my world assortment can also be loaded and unloaded.

Together with the construction site train (29341), you can load and transport everything possible. Load your construction site cars and then off you go to the other side of your construction site.



märklin

my world

Important! Here comes the fire station and the water being sprayed.

The fire department train comes hurtling around the curve with a loud "tatoo tataa" and you start putting out the fire with the water spray. It's a good thing that your fire station train has the water tank right on board. Now, it's all about spraying water. The helicopter is already for use at the end of the train – it can start immediately and lift off for a rescue.

For a mega

adventure

a fire

station

29340 "Fire Department" Starter Set



• Fire station train with fire station alarm and fire station siren.

• Fast charging with rechargeable battery and USB charging cable.

• Operation as easy as child's play thanks to the Märklin Power Control Stick.

• One car with a tank and water spray.

Container for loading and unloading.

Additional helicopter as a load.

· Complete set in a fire department look.

Sturdy and operated with rechargeable battery.

Sound functions:Fire station alarm Fire station siren

Horn







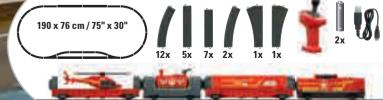




More Track, More Fun!

If you would like to run on still more different routes with your fire station train, you can expand this starter set immediately with the 23300 track extension set.

This set has 28 plastic pieces of track, a car with a water spray, a loadable container, and a helicopter for play fun right from the start. The set also includes a hand controller with three speed levels for forward and reverse.

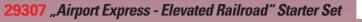


re not suitable for children under the age of 3.



It's Time Now for a Vacation

Pack up your suitcase and don't forget your stuffed animal, because today it's time for a vacation. The Airport Express is already waiting and is just now closing its doors. It rapidly goes uphill in the direction of the airport and you cross over your entire room as an elevated railroad on the elevated railroad pillars that have been set up.



- Play fun on 2 levels.
- Fast charging with rechargeable batteries and a USB charging cable.
- Operation easy as child's play thanks to the Märklin Power Control Stick.
- Removable roof and interior.
- Different sounds and light included.
- Very realistic Airport Express look.















The set includes 24 sections of plastic track, 14 adapter building blocks, and 72 blocks for play fun right from the start. The set also includes a USB charging cable and the necessary batteries.

> For the mega adventure elevated Railroad



14 adapter building blocks

More Track. More Fun!

Allan Allan Airport Express

The 23302 Elevated Railroad Extension Set is the ideal add-on for to make really large layouts.



márklín

my world





A Really Big Railroad Bridge!



This bridge is quickly set up with its 4 sturdy pillars and allows your elevated railroad to hurtle across broad valleys. Build your play world with roads, rivers, or lakes. With your new big bridge, the Airport Express will zoom across them and provide endless play.

72218 Building Block Set Elevated Railroad Bridge

- Large bridge set with 37 pieces.
- Optimal add-on for the theme play world "Airport Express".
- · Easy and fast setup.

72221 Building Block Set for Elevated Railroad Grades

- Big building block set with 86 pieces.
- · Easy and fast way to build an elevated railroad.
- Ideal add-on for the my world Elevated Railroad products.

For the mega adventure elevated Railroad

So that every Märklin my world starter set becomes an elevated railroad!



14 adapter blocks

72 blocks 337











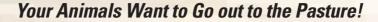
Add the "Airport Express Elevated Railroad" starter set (item number 29307), the "Elevated Railroad" plastic track extension set (item number 23302), and the Airport (item number 72216) and you will have an impressive theme play world.



29308 Farming Starter Set • Operation easy as child's play thanks to the Märklin Power Control Stick. • 3-part train approximately 58 cm / 23" long. · Cold water steam. . Different sounds and lights included. A lot of extra accessories.







The sun is already up and you're going full steam ahead out to the lush pastures. Let your locomotive steam from the smokestack and stop with your animals at the most beautiful meadows.



Tractor. animal figures, and ramp included





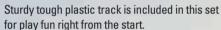



















24 021



Welcome to the Farm!

Come along to the farm and experience an immense world of play with many animals and accessories.



When Night Falls in Your Child's Room! Your passenger train zooms right across your child's room and slowly night falls. The sleeping car lights up in all directions with its special imprinting in addition to the light that is reflected in the train's windows! 44115 "Night Line" Sleeping Car Removable roof. · Car includes interior details. · Ideal add-on for the ICE 3 starter set. Child-appropriate imprinted details on the car light up in the dark. • Car approximately 11 cm / 4" long. Night Line light up in the dark

A Reallillily Long ICE!

Now your ICE really starts to run and sounds its warning horn a long time! For with the three open seating cars the gates for the grade crossing stay down a lot longer.

Without a Tunnel, It's Not as Much Fun!

márklín

my world

72202 Tunnel

- Ideal add-on for all starter sets.
- Sturdy setup easy for children.





Add-On Car Set for the ICE 3

- All of the cars include removable roofs.
- ICE open seating car includes interior details.
- 3-part set approximately 34 cm / 13" long.
- · Sturdy high quality magnet couplers.
- Ideal add-on for the ICE 3 starter set.





"Bord Restaurant"

· Removable roof.

· Car includes interior details.

• Ideal add-on for the ICE 3 starter set.

• Car approximately 11 cm / 4" long.









Whether It's Inside or Outdoors!

Whether it's fresh water for the flowers or building material for your sand castle. Here you'll find just the right cars!

44100 Add-On Car Set

Packages and sacks as a load included.



44103 Gondola

- · Freight cars with high side walls.
- Your teddy bear can also ride along.



44101 *Dump Car*

- Regardless of the load nothing falls through.
- Unloading on both sides.



44104 Stake Car

- Ideal car for everything to be stacked.
- Nothing gets lost.



44102 Tank Car

- · Brings water to every building site.
- Easily inserted water tank.



44107 Adapter Car

 Adapter car for all of the other Märklin H0 model railroad locomotives and cars.









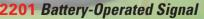
• Gates are operated by hand.

Sturdy and durable.



· Warning lights and cross buck signs included.





- Changing color light signal.
- By pressing a button or automatically after 7 seconds.



72210 "Railroad" Play Mat

There are no limits to a child's imagination with this long wearing play mat made of felt, and acting out scenes with the train is even more fun.

Dimensions: 170 x 150 cm / 67" x 59".



More Track, More Fun!

You can make your railroad world even bigger with this great extension set. Run the train through a tunnel, across long bridges, or build yourself large stations with lots of tracks.



23300

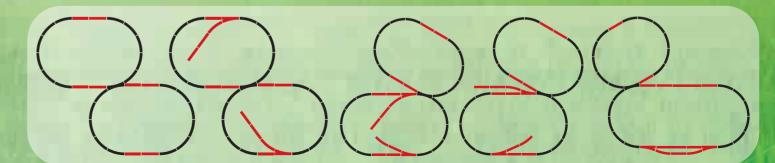
Plastic Track Extension Set

Contents:

4 sections of straight track (length: 188.3 mm / 7-3/8"), 7 sections of straight track (length: 171.7 mm / 6-3/4"), 2 sections of curved track (turnout curves), 1 left turnout and 1 right turnout made of sturdy plastic just right for children.



Expansion Possibilities:



You never have enough track!



23130 **Curved Plastic Track**

Contents:

R1 = 360 mm / 14-3/16" / 30°. Package quantity: 6 pieces.



23172 Straight Plastic Track

Contents:

171.7 mm / 6-3/4". Package quantity: 6 pieces.



23977 Track Bumper for Plastic Track

Contents:

77.5 mm + 5 mm / 3-1/16" + 1/16". Package quantity: 3 pieces.



23303 2 Plastic Track Crossing

This is a set consisting of two track crossings that add many setup possibilities to the my world track assortment. The my world track sections are made of sturdy plastic just right for children.



The perfect duo for every railroad with the signal (Item No. 72201)!





märklin

my world



23188 Straight Plastic Track

Contents:

188.3 mm / 7-3/8". Package quantity: 6 pieces.



23301 **Turnout Set for Plastic Track**

Contents:

1 left turnout and 1 right turnout, as well as 2 sections of curved track to go with them (turnout curves), made of sturdy plastic just right for children.



72240 Rerailer

This rerailer consists of a special, curved section of plastic track with guide grooves in the roadbed. These grooves position the wheels correctly on the track when you push a car or even when the train is running at speed. This section of track is to be mounted permanently in the track diagram. Scenery elements for attaching to the track are included for a smooth integration into world of play.



Service and Repair

Märklin Direct Service.

The authorized Märklin dealer is your contact for repairs and conversions from analog to digital. We can do conversions in our repair department in Göppingen for dealers without their own service department as well as for consumers. After the model has been examined, you will receive a cost quotation including details of the work to be done and the cost for reliable shipping. If you would personally like to drop off and pick up models in Göppingen, please see our Service Point at the Märklineum.

Hours of operation at the Service Point

at the Märklineum, Reuschstraße 6, 73033 Göppingen, Germany: Tuesday through Sunday from 10:00 AM to 6:00 PM

Gebr. Märklin & Cie. GmbH Reparaturservice Stuttgarter Straße 55-57 D-73033 Göppingen

 Telefon
 +49 (0) 71 61/608-222

 Fax
 +49 (0) 71 61/608-225

 E-Mail
 service@maerklin.de

Important Service Information

Deutschland
Service Center
(Monday to friday 1 AM to 5 PM)

Telefon +49 (0) 7161/608-222 **E-Mail** service@maerklin.de

FAQ

Questions about Märklin my world



A lot of other information all about my world can be found on our Internet page at: www.maerklin.de/myworld

Welcome to the World of Märklin my world!

The Märklin my world world of railroading offers an age-appropriate entry into the world of railroading with the proven Märklin quality. The locomotives and cars are designed for children, are easy to handle, and offer all kinds of play fun right from the start.

The extensive assortment of track and accessories offers endless creative possibilities for getting involved in the world of railroading and experiencing reality in a reduced size! The Märklin my world trains are built in H0 Gauge to a scale of 1:87 and they can even be run on Dad or Granddad's model railroad layout.

Educationally valuable Playing makes us smart!



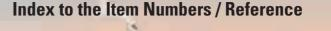
Creativity



Motor skills



Logical thinking





Age Information and Warnings



WARNING! Not suitable for children under 3 years. Sharp edges and points required for operation. Danger of choking due to detachable small parts that may be swallowed.

Item no.	Page
23130	44
23172	44
23188	44
23300	43
23301	44
23302	27
23303	45
23977	45
29307	19
29308	28
29338	38
29340	15
29341	8
29342	3
29406	36
29430	31
44100	40
44101	40
44102	40
44103	40
44104	40
44107	40

Item no.	Page
44108	33
44109	7
44110	7
44114	32
44115	32
44117	22
44118	13
72201	41
72202	33
72209	35
72210	42
72211	6
72213	34
72215	41
72216	21
72218	24
72219	16
72221	25
72222	10
72223	4
72240	45